

D8 Track-Type Tractor

Technical Specifications

Configurations and features may vary by region. Please consult your Cat® dealer for availability in your area.

Table of Contents

D8 Track-Type Tractor

Specifications 2
Engine
Service Refill Capacities2
Air Conditioning System
Hydraulic Controls2
Transmission
Standards

D8 Dimensions	
D8 Blades	
D8 LGP Dimensions5	
D8 LGP Blades5	
Track Shoes	
Ripper	
Winches	
Standard and Optional Equipment7	
D8 Environmental Declaration)

D8 Track Type Tractor – Waste Handler Configuration

Key Features and Benefits	• • • •	• • • • •	 • • • • •	11
Specifications			 	12
Engine			 	12
Service Refill Capacities			 	12
Air Conditioning System			 	12
Hydraulic Controls			 	
Transmission			 	13
Standards			 	13

S	tandard and Optional Equipment	19
	Winches	18
	Ripper	18
	D8 Waste Handler Features	17
	Track Shoes	16
	Landfill Blades	16
	D8 LGP Waste Handler Dimensions	15
	D8 Waste Handler Dimensions	14



Engine		
Engine Model	Cat [®] C15	
Emissions	U.S. EPA T EU Stage V Korea Tier	
Net Power (1900 rpm)		
ISO 9249/SAE J1349	264 kW	354 hp
ISO 9249 (DIN)	359 mhp	
Maximum Power (1600 rpm)		
Engine Power: ISO 14396	294 kW	394 hp
Engine Power: ISO 14396 (DIN)	400 mhp	
Gross Power: SAE J1995:2014	294 kW	394 hp
Bore	137 mm	5.4 in
Stroke	172 mm	6.75 in
Displacement	15.2 L	928 in ³

• Net power advertised is the power available at the flywheel when the engine is equipped with fan, air cleaner, muffler, and alternator.

- Net power is tested per ISO 9249:2007 and SAE J1349:2011.
- Engine power is tested per ISO 14396:2002.
- No derating required up to 3566 m (11,700 ft) altitude, beyond 3566 m (11,700 ft) automatic derating occurs.
- Cat diesel engines are required to use ULSD (ultra-low sulfur diesel fuel with 15 ppm of sulfur or less) or ULSD blended with the following lower-carbon intensity fuels up to:
 - ✓ 20% biodiesel FAME (fatty acid methyl ester)*
 - ✓ 100% renewable diesel, HVO (hydrotreated vegetable oil) and GTL (gas-to-liquid) fuels

Refer to guidelines for successful application. Please consult your Cat dealer or "Caterpillar Machine Fluids Recommendations" (SEBU6250) for details.

*Engines with no aftertreatment devices can use higher blends, up to 100% biodiesel.

Service Refill Capacities

Fuel Tank	627 L	165 gal
Diesel Exhaust Fluid Tank	24 L	6.3 gal
Cooling System	86 L	22.7 gal
Engine Crankcase*	38 L	10.0 gal
Power Train	155 L	41.0 gal
Final Drives (each)	12.5 L	3.3 gal
Roller Frames (each)	65 L	17.2 gal
Pivot Shaft Compartment	40 L	10.6 gal
Hydraulic Tank	75 L	19.8 gal

* With oil filter.

Air Conditioning System

The air conditioning system on this machine contains the fluorinated greenhouse gas refrigerant R134a (Global Warming Potential = 1430). The system contains 2.5 kg of refrigerant which has a CO_2 equivalent of 3.575 metric tonnes.

Hydraulic Controls

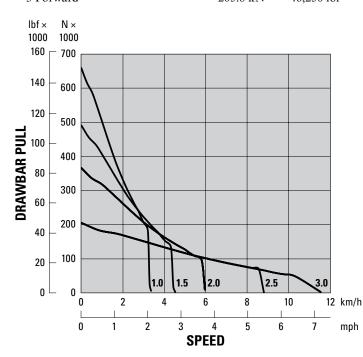
Pump Type	Piston-type, Variable Displacement			
Pump Output (Steering)	284 L/min	75 gal/min		
Pump Output (Implement)	244 L/min	64 gal/min		
Tilt Cylinder Rod End Flow	132 L/min	35 gal/min		
Tilt Cylinder Head End Flow	170 L/min	45 gal/min		
Bulldozer Relief Valve Setting	24 000 kPa	3,480 psi		
Tilt Cylinder Relief Valve Setting	24 000 kPa	3,480 psi		
Ripper (Lift) Relief Valve Setting	24 000 kPa	3,480 psi		
Ripper (Pitch) Relief Valve Setting	24 000 kPa	3,480 psi		
Steering	43 000 kPa	6,240 psi		

• Steering Pump output measured at 2,364 rpm (pump speed) and 30 000 kPa (4,351 psi).

- Implement Pump output measured at 1,900 rpm and 6895 kPa (1,000 psi).
- Electro-hydraulic pilot valve assists operations of ripper and dozer controls. A standard hydraulic system includes four valves.
- Complete system consists of pump, tank, filter, oil cooler, valves, lines, and control levers.

Transmission

1 Forward	3.5 km/h	2.2 mph
1.5 Forward	4.8 km/h	3.0 mph
2 Forward	6.6 km/h	4.1 mph
3 Forward	11.3 km/h	7.0 mph
1.5 Reverse	4.8 km/h	3.0 mph
2.0 Reverse	6.4 km/h	4.0 mph
2.5 Reverse	8.7 km/h	5.4 mph
3.0 Reverse	11.8 km/h	7.3 mph
Drawbar Pull		
1 Forward	659.2 kN	148,200 lbf
1.5 Forward	490.8 kN	110,350 lbf
2 Forward	366.1 kN	82,300 lbf
3 Forward	205.8 kN	46,250 lbf



Standards

Sound Level Information

• Hearing protection may be needed when the machine is operated with an open operator station, in a noisy environment, with a cab that is not properly maintained, or when the doors and windows are open for extended periods of time.

Sour	Test Method		
Operator Sound Pressure Level	D8	76 dB(A)*	"ISO 6396:2008" ⁽¹⁾
Exterior Sound	D0	114 dB(A)	"ISO 6395:2008" ⁽²⁾
Pressure Level	D8	113 dB(A)*	"ISO 6395:1988" ⁽²⁾

* Including machines required to meet applicable regional regulations of Ukraine, United Kingdom, and Countries that Adopt the "EU Directives"; or machines equipped with the sound-suppression package.

⁽¹⁾ The measurement was conducted at 70% of the maximum engine cooling fan speed. The sound level may vary at different engine cooling fan speeds. The measurement was conducted with the cab doors and the cab windows closed. The cab was properly installed and maintained.

⁽²⁾ The measurement was conducted at 70% of the maximum engine cooling fan speed. The sound level may vary at different engine cooling fan speeds.

The sound levels listed above include both measurement uncertainty and uncertainty due to production variation.

ROPS/FOPS

- Rollover Protective Structure (ROPS) meets the following criteria: ISO 3471:2008.
- Falling Object Protective Structure (FOPS) meets the following criteria: ISO 3449:2005 Level II.

Brakes

• Crawler Machine Brake Requirements meets the following criteria: ISO 10265:2008.

D8 Operating Weight (Single-Shank Ripper) 40 233 kg 88,698 lb 77,990 lb Shipping Weight 35 376 kg Ground Pressure (ISO 16754) 91.3 kPa 13.3 psi Shoe Type Extreme Service Width of Standard Track Shoe 610 mm 24 in Shoes/Side 44 8 Track Rollers per Side Ground Contact Area (ISO 16754) 4.32 m² 6,697 in² 1 Track Gauge 2083 mm 82 in 2 Width of Tractor (without trunnions) 2693 mm 106 in **3** Machine Height from Tip of Grouser to 3475.5 mm 136.8 in Exhaust Stack 3498.5 mm 137.7 in Top of Cab* Top of Guardrail 3608.5 mm 142 in 4 Length of Track on Ground 3206 mm 126 in 5 Length of Basic Tractor 4647 mm 183.0 in With the following attachments add: Single Shank Ripper (with tip at ground line) 1519 mm 59.8 in Multi-Shank Ripper (with tip at ground line) 1613 mm 63.5 in Drawbar 406 mm 16.0 in SU Blade 1904 mm 75.0 in U Blade 2241 mm 88.2 in A Blade (straight) 2027 mm 79.8 in A Blade (angled 25 degrees) 3068 mm 120.8 in Pitch 216 mm 8.5 in 6 Grouser Height 84 mm 3.3 in 7 Ground Clearance 622 mm 24.4 in





• Operating Weight – Includes hydraulic controls, tilt cylinder, coolant, lubricants, 100% fuel, ROPS, FOPS cab, SU-Blade, Single-Shank Ripper, 610 mm (24 in) ES shoes, and operator.

• Shipping Weight - Includes coolant, lubricants, 20% fuel, ROPS, FOPS cab, Single-Shank Ripper and 610 mm (24 in) ES shoes.

*When Cat Grade with 3D antennas are installed, overall machine height increases by approximately 50 mm (2 in).

Blades – D8

	Capacity	Width*	Width Over End Bits	Height	Dig Depth	Ground Clearance	Maximum Tilt	Blade Weight* (without hydraulic controls)
	m ³ (yd ³)	mm (ft)	mm (ft)	mm (ft)	mm (in)	mm (in)	mm (in)	kg (lb)
Semi-Universal (SU)	10.3 (13.4)	3900 (12.8)	4042 (13.3)	1747 (5.7)	573 (22.56)	1255 (49.41)	895 (35.24)	4407 (9,716)
SU with Rock Guard, Wear Plate	10.3 (13.4)	3900 (12.8)	4042 (13.3)	2017 (6.6)	573 (22.56)	1255 (49.41)	895 (35.24)	4998 (11,019)
SU with Push Plate	10.3 (13.4)	3900 (12.8)	4042 (13.3)	1747 (5.7)	573 (22.56)	1255 (49.41)	895 (35.24)	4655 (10,263)
SU with FirstCut [™] Cutting Edges	10.3 (13.4)	3900 (12.8)	3962 (13.0)	1747 (5.7)	573 (22.56)	1255 (49.41)	895 (35.24)	4547 (10,024)
SU with Rock Guard, FirstCut Cutting Edges	10.3 (13.4)	3900 (12.8)	3962 (13.0)	2017 (6.6)	573 (22.56)	1255 (49.41)	895 (35.24)	5130 (11,310)
Universal	11.8 (15.4)	4123 (13.5)	4265 (14.0)	1732 (5.7)	573 (22.56)	1230 (48.43)	968 (38.11)	4895 (10,792)
Universal with Rock Guard, Wear Plate	11.8 (15.4)	4123 (13.5)	4265 (14.0)	2012 (6.6)	573 (22.56)	1230 (48.43)	968 (38.11)	5454 (12,024)
Angle Blade	5.2 (6.8)	4531 (14.9)	5043 (16.5)	1177 (3.9)	625 (24.61)	1323 (52.09)	733 (28.86)	5121 (11,289)
*Includes blade tilt cylinder								

*Includes blade tilt cylinder.

D8 LGP

Operating Weight (drawbar)	38 513 kg	84,906 lb
Shipping Weight	33 388 kg	73,607 lb
Ground Pressure (ISO 16754)	55.3 kPa	8.0 psi
Shoe Type	Extreme	Service
Width of Standard Track Shoe	965 mm	38 in
Shoes/Side	44	4
Track Rollers per Side	8	}
Ground Contact Area (ISO 16754)	6.84 m ²	10,594 in ²
1 Track Gauge	2337 mm	92 in
2 Width of Tractor (without trunnions)	3302 mm	130 in
3 Machine Height from Tip of Grouser to Exhaust Stack	3475.5 mm	136.8 in
Top of Cab*	3498.5 mm	137.7 in
Top of Guardrail	3608.5 mm	142 in
4 Length of Track on Ground	3206 mm	126 in
5 Length of Basic Tractor	4647 mm	183.0 in
With the following attachments add:		
Drawbar	406 mm	16.0 in
SU Blade	1904 mm	75.0 in
A Blade (straight)	2027 mm	79.8 in
A Blade (angled 25 degrees)	3068 mm	120.8 in
Pitch	216 mm	8.5 in
6 Grouser Height	84 mm	3.3 in
7 Ground Clearance	622 mm	24.4 in

• Operating Weight – Includes hydraulic controls, tilt cylinder, drawbar, coolant, lubricants, 100% fuel, ROPS, FOPS cab, LGP SU-Blade, 965 mm (38 in) ES shoes, and operator.

• Shipping Weight – Includes coolant, lubricants, 20% fuel, ROPS, FOPS cab, drawbar and 965 mm (38 in) ES shoes.

*When Cat Grade with 3D antennas are installed, overall machine height increases by approximately 50 mm (2 in).

Blades – D8 LGP

	Capacity	Width*	Width Over End Bits	Height	Dig Depth	Ground Clearance	Maximum Tilt	Blade Weight* (without hydraulic controls)
	m ³ (yd ³)	mm (ft)	mm (ft)	mm (ft)	mm (in)	mm (in)	mm (in)	kg (lb)
LGP SU	9.9 (12.9)	4402 (14.4)	4543 (14.9)	1622 (5.3)	575 (22.64)	1228 (48.35)	859 (33.82)	4703 (10,368)
LGP Angle	5.6 (7.3)	5041 (16.5)	5553 (18.2)	1177 (3.9)	625 (24.61)	1323 (52.09)	657 (25.87)	5714 (12,597)

*Includes blade tilt cylinder.

₹_6

Track Shoes

	610 mm (24 in)	660 mm (26 in)	711 mm (28 in)	965 mm (38 in)
Positive Pin Retention (PPR)Track				
Moderate Service	\checkmark	\checkmark	\checkmark	√
Extreme Service	\checkmark	√	\checkmark	√
Super Extreme Service	\checkmark			
Moderate Service Trapezoidal			\checkmark	
Extreme Service Trapezoidal	\checkmark	\checkmark	\checkmark	√
Super Extreme Service Trapezoidal		\checkmark		
Heavy Duty Extended Life				
Extreme Service	\checkmark	\checkmark	\checkmark	\checkmark
Extreme Service Trapezoidal	\checkmark	\checkmark		\checkmark
Super Extreme Service	\checkmark			

Ripper

		Shank, arallelogram		Shank, Parallelogram
Number of Pockets		1		3
Overall Beam Width	-		2464 mm	97 in
Maximum Clearance Raised (under tip, pinned in bottom hole)	636 mm	25 in	593 mm	23.4 in
Maximum Penetration (standard tip)	1130 mm	44.4 in	780 mm	30.7 in
Maximum Penetration Force (shank vertical)	127.3 kN	28,620 lb	124.2 kN	27,920 lb
Pry out Force	222.7 kN	50,070 lb	-	
Pry out Force (Multi-Shank Ripper with one tooth)	-		222.9 kN	51,230 lb
Weight* (without hydraulic controls)	4057 kg	8,944 lb	-	
Weight				
With One Shank	-	_	3949 kg	8,706 lb
Each Additional Shank	-		343 kg	756 lb
Total Operating Weight* (with SU-Blade and Ripper)	40 233 kg	88,698 lb	40 125 kg	88,460 lb

* Total Operating Weight: Includes hydraulic controls, blade tilt cylinder, coolant, lubricants, 100% fuel. ROPS, FOPS cab, blade, single-shank 610 mm (24 in) ES shoes, and operator.

Winches

WINGHOO				
Winch Model		PA140VS	W1	2E
Weight*	2136 kg	4,709 lb	2880 kg	6,350 lb
Oil Capacity	15 L	4 gal	121 L	32 gal
Increased Tractor Length	781 mm	30.7 in	669 mm	26.4 in
Winch Length	1614 mm	63.5 in	1485 mm	58.5 in
Winch Case Width	1226 mm	48.3 in	1216 mm	48.0 in
Drum Width	332 mm	13.1 in	281 mm	12.0 in
Flange Diameter	610 mm	24.0 in	635 mm	25.0 in
Recommended Cable Size	29 mm	1.13 in	29 mm	1.13 in
Optimal Cable Size	32 mm	1.25 in	32 mm	1.25 in
Drum Capacity				
Recommended Cable Length	84 m	276 ft	69 m	227 ft
Optional Cable	62 m	204 ft	55 m	181

• PA140VS - Variable speed, hydraulically driven, dual braking system, three roller fairlead.

• W12E – Fixed speed, PTO driven.

*When Cat Grade with 3D antennas are installed, overall machine height increases by approximately 50 mm (2 in).

Standard and Optional Equipment

Standard and optional equipment may vary. Consult your Cat dealer for details.

	Standard	Optional		Standard	Optional
POWER TRAIN		-	CAT TECHNOLOGY		
Cat C15 engine – meets U.S. EPA	✓		Attachment Ready Option (ARO)		✓
Tier 4 Final/Korea Tier 5 emission standards			AutoCarry/AutoRip, single tilt or dual tilt		\checkmark
Cat C15 engine – meets EU Stage V emission standards		\checkmark	Cat Grade with 3D		✓
24V electric start	✓		Cat Grade with Slope Assist		\checkmark
	 ✓		Cat Slope Indicate	✓	
Aftercooler, air-to-air (ATAAC)	✓ ✓		Remote Control Ready		✓
Air filter, with electronic service indicator	V		Command for Dozing		✓
Brakes, Extreme Service		✓	Grade Control Ready	✓	
Cat exclusive power train oil filter with extended service intervals	✓		Compatibility with radios and base stations from Trimble, Topcon, and Leica	✓	
Coolant, extended life	√		Capability to install 3D grade systems	✓	
Drains, ecology, power train		\checkmark	from Trimble, Topcon, and Leica		
Engine precleaner with screen		✓	Product Link TM – Cellular or Dual Mode		✓
Engine, thermal shield		✓	OPERATOR ENVIRONMENT		
Fan, suction, auto reversing	\checkmark		Access/egress lighting with	✓	
Four planet, double-reduction planetary final drives	✓		shutdown timer Armrests, adjustable	✓	
Fuel priming pump, electric	✓		Cab glass – enhanced 40 psi	•	✓
Full autoshift	✓		Cab glass – enhanced dual pane		• •
High performance single plane	✓		Cab, ROPS/FOPS, sound suppressed	✓	•
cooling system			Deactivation switch, hydraulic controls	✓	
Oil change system, high speed		✓	Decelerator pedal	✓	
Parking brake, electronic	✓		Governor switch, electronic	✓	
Precleaner, strata-tube dust ejector	✓		Heater and ventilation	✓	
Prescreener	✓		Interior LED courtesy lights	✓	
Radiator, 6.35 fins per inch, debris	✓		Mirror, rearview	✓	
Sound attenuated exhaust system	√		Provision for wire passage in/out of cab	✓	
Starting aid, automatic ether	✓		Radio, AM/FM, Bluetooth [®]	✓	
Torque divider with lock-up clutch	\checkmark		ROPS mounted air conditioner	✓	
Transmission control module, electronic	✓		Seat belt, retractable	✓	
Transmission, electronically-controlled powershift	~		Seat, cloth, air-suspension	\checkmark	
Turbocharger	✓		Seat, cloth, heated		~
Water separator	✓		Seat, heated and ventilated		✓
•			Touchscreen operator interface	\checkmark	
			Visibility arrangement – mirrors		✓

Wipers, intermittent

Window shades

Visibility arrangement – single camera

(continued on next page)

✓

~

✓

Standard and Optional Equipment (continued)

Standard and optional equipment may vary. Consult your Cat dealer for details.

	Standard	Optional
UNDERCARRIAGE		
Gauge arrangements – Standard or LGP	✓	
Rollers and idlers, lifetime lubricated	✓	
Sprocket rim segments, replaceable	✓	
Suspension-type undercarriage	\checkmark	
8-roller tubular track roller frame (carrier roller ready)	√	
Track adjusters, hydraulic	✓	
Track guide	✓	
Two-piece master links	\checkmark	
Positive Pin Retention (PPR) undercarriage – 44 section track, sealed and lubricated, single grouser shoes	✓	
610 mm (24 in) PPR moderate service shoes*	\checkmark	
PPR undercarriage, suspended, guarded		\checkmark
PPR undercarriage, arctic		\checkmark
Heavy Duty, Extended Life (HDXL) undercarriage – 44 section track, sealed and lubricated, single grouser shoes		✓
HDXL undercarriage, suspended		✓
HDXL undercarriage, suspended, guarded		✓
HDXL undercarriage, arctic		✓
Carrier rollers, suspended		\checkmark
Carrier rollers, suspended – arctic		\checkmark
Carrier rollers, none		✓
Final drives, standard or LGP	\checkmark	
Final drives, standard or LGP, guarded		✓
Final drives, standard, arctic		\checkmark

*For optional track shoe offerings, please refer to chart on page 6.

	Standard	Optional
HYDRAULICS		-
Cat exclusive hydraulic oil filter with extended service intervals	✓	
Dozer tilt hydraulics – dual tilt		✓
Dozer tilt hydraulics – single tilt	\checkmark	
Electronically enabled quick drop valve	\checkmark	
Hydraulics, electronically controlled, load-sensing dozer lift and tilt	✓	
Hydraulics, electronically controlled, load-sensing rear hydraulics, ripper or winch ready	✓	
Hydraulics, independent steering and work tool pumps	✓	
Hydraulics, ripper		✓
Hydraulics, winch		✓
ELECTRICAL		
Alarm, back-up	\checkmark	
Converter, 24V to 12V	\checkmark	
Diagnostic connector	✓	
Ground level service center with hour meter	✓	
Horn, forward warning	\checkmark	
Light, warning strobe		\checkmark
Light, warning strobe mount		✓
Lights – premium light package		✓
Lights – six-light package	✓	
BULLDOZERS		
8SU/U – basic, guarded or dual tilt guarded		✓
8SU LGP – basic		✓
8A		✓
BLADES		
Semi-Universal (SU)		\checkmark
Universal		✓
Angle Blade		✓
SU Landfill		\checkmark
Universal Landfill		✓
Rock Guard		\checkmark
Wear Plate		✓
Push Plate		\checkmark
FirstCut cutting edges (SU blades)		\checkmark
	(continued on	next nage)

(continued on next page)

Standard and Optional Equipment (continued)

Standard and optional equipment may vary. Consult your Cat dealer for details.

	Standard	Optional
PUSH ARMS		
Single tilt, standard	\checkmark	
Single tilt, extreme		\checkmark
Dual tilt, standard or extreme		\checkmark
BOTTOM GUARDS		
Hinged	\checkmark	
Powered		\checkmark
Heavy duty, sealed		\checkmark
Wood chip		\checkmark
Bottom guards with front counterweight		\checkmark
REAR ATTACHMENTS		
Ripper – single-shank		\checkmark
Ripper – single-shank with pin puller		\checkmark
Ripper – single-shank with striker bar		\checkmark
Ripper – single-shank with pin puller and striker bar		~
Ripper – multi-shank		\checkmark
Ripper – multi-shank with striker bar		\checkmark
Counterweight, rear		\checkmark
Drawbar, rigid		\checkmark
Rear striker bar		\checkmark
Winch, PA140VS, variable speed		\checkmark
Winch, W12E PTO		\checkmark
STARTERS, BATTERIES, AND ALTERNATORS		
Batteries – Heavy Duty	\checkmark	
Batteries – Arctic		\checkmark
Alternators – 150 Amp	\checkmark	
Alternators – 150 Amp, ducted		\checkmark
Starting aids – engine heaters		\checkmark
Heater, engine coolant (120V)		\checkmark

	Standard	Optional
FLUIDS, LUBRICANTS, COOLANTS		
Engine coolant, standard –37°C (–35°F)	\checkmark	
Engine coolant, arctic –51° C (–60° F)		\checkmark
OTHER STANDARD EQUIPMENT		
Equalizer bar, pinned	\checkmark	
Front pull device	\checkmark	
HVAC box – corrosive resistant	✓	
Mounting, lift cylinders	\checkmark	
Oil cooler, hydraulic	\checkmark	
Product Link	\checkmark	
S·O·S SM sampling ports	\checkmark	
Steering, electronically controlled power differential	√	
Vandalism protection for fluid compartments	√	
Engine compartment service light	\checkmark	
GUARDS		
Guard, fan debris		\checkmark
Guard, fast fuel		√
Guard, fuel tank		√
Guard, grill debris		√
Rear screen		√
Striker bars, front, suspended		\checkmark
Sweeps group		\checkmark
OTHER ATTACHMENTS		
Black paint, blade		\checkmark
Grab handles, push arm		✓

D8 Environmental Declaration

The following information applies to the machine at the time of final manufacture as configured for sale in the regions covered in this document. The content of this declaration is valid as of the date issued; however, content related to machine features and specifications are subject to change without notice. For additional information, please see the machine's Operation and Maintenance Manual.

For more information on sustainability in action and our progress, please visit https://www.caterpillar.com/en/company/sustainability.

Engine

- The Cat[®] C15 engine meets U.S. EPA Tier 4 Final, EU Stage V and Korea Tier 5 emissions standards.
- Cat diesel engines are required to use ULSD (ultra-low sulfur diesel fuel with 15 ppm of sulfur or less) or ULSD blended with the following lower-carbon intensity fuels up to:
 - ✓ 20% biodiesel FAME (fatty acid methyl ester)*
 - ✓ 100% renewable diesel, HVO (hydrotreated vegetable oil) and GTL (gas-to-liquid) fuels

Refer to guidelines for successful application. Please consult your Cat dealer or "Caterpillar Machine Fluids Recommendations" (SEBU6250) for details.

*Engines with no aftertreatment devices can use higher blends, up to 100% biodiesel.

Air Conditioning System

• The air conditioning system on this machine contains the fluorinated greenhouse gas refrigerant R134a (Global Warming Potential = 1430). The system contains 2.5 kg (5.5 lb) of refrigerant which has a CO2 equivalent of 3.575 metric tonnes (3.940 tons).

Paint

- Based on best available knowledge, the maximum allowable concentration, measured in parts per million (PPM), of the following heavy metals in paint are:
- Barium < 0.01%
- Cadmium < 0.01%
- Chromium < 0.01%
- Lead < 0.01%

Sound Performance

For machines required to meet applicable regional regulations of Ukraine, United Kingdom, and Countries that adopt the "EU Directives".

Operator Sound Pressure Level (ISO 6396:2008) - 76 dB(A)	
Exterior Sound Power Level (ISO 6395:2008) - 113 dB(A)	

Oils and Fluids

- Caterpillar factory fills with ethylene glycol coolants. Cat Diesel Engine Antifreeze/Coolant (DEAC) and Cat Extended Life Coolant (ELC) can be recycled. Consult your Cat dealer for more information.
- Cat Bio HYDO Advanced is an EU Ecolabel approved biodegradable hydraulic oil.
- Additional fluids are likely to be present, please consult the Operations and Maintenance Manual or the Application and Installation guide for complete fluid recommendations and maintenance intervals.

Features and Technology

- The following features and technology may contribute to fuel savings and/or carbon reduction. Features may vary. Consult your Cat dealer for details.
 - Move up to 18% more material per hour than the previous D8T model
- Fully automatic 4-speed powershift transmission continuously adjusts for maximum efficiency
- Engine Idle Shutdown Timer reduces fuel burn, carbon emissions and unnecessary idle time by shutting down the machine after a pre-set idling period
- Emissions reduction technology is designed to operate automatically in the background while you work
- AutoCarry[™] automates blade lift to reduce track slip for maximum efficiency on each pass to help lower fuel burn and carbon emissions
- Boost productivity with Cat technologies like Cat Grade with Slope Assist and Cat Grade with 3D
- Remote Flash and Remote Troubleshoot

Recycling

• The materials included in machines are categorized as below with approximate weight percentage. Because of variations of product configurations, the following values in the table may vary.

Material Type	Weight Percentage
Steel	81.73%
Iron	8.11%
Nonferrous Metal	1.82%
Mixed Metal	0.24%
Mixed-Metal & Nonmetal	1.26%
Plastic	0.42%
Rubber	0.13%
Mixed Nonmetallic	0.09%
Fluid	0.58%
Other	0.67%
Uncategorized	4.95%
Total	100%

 A machine with higher recyclability rate will ensure more efficient usage of valuable natural resources and enhance End-of-Life value of the product. According to ISO 16714 (Earthmoving machinery – Recyclability and recoverability – Terminology and calculation method), recyclability rate is defined as percentage by mass (mass fraction in percent) of the new machine potentially able to be recycled, reused, or both.

All parts in the bill of material are first evaluated by component type based on a list of components defined by the ISO 16714 and Japan CEMA (Construction Equipment Manufacturers Association) standards. Remaining parts are further evaluated for recyclability based on material type.

Because of variations of product configurations, the following value in the table may vary.

Recyclability – 98%



D8 Waste Handler

From pushing trash to spreading cover, and cell construction to closing, Cat Waste Handlers are designed and manufactured from the frame up to take on the demands of landfill work. Specialized guarding throughout the machine helps protect major components like the chassis, fuel tank and hydraulic tank from impact and airborne debris.

Added Machine Protection

- Optional Cab with enhanced dual pane glass, powered air precleaner and high efficiency filter offer higher cab pressurization for a cleaner cab and better operator comfort.
- Fuel tank guard and heavy duty bottom guards shield major machine components.
- Internal sealing keeps the trash away from the inner compartments.
- Heavy duty hinged radiator grill doors protect radiator and fan from penetration by material coming straight in or from under the blade.
- Laminated thermal shields on engine and aftertreatment provide added thermal protection in high debris applications.
- Rear striker bar helps protect against trash climbing up the tracks.
- Final drive guarding helps prevent wire wrap and helps keep dirt and debris away from the Duo-Cone™ seals.
- Pivot shaft seal guards help prevent debris from entering and damaging seals.
- Rotating bushings on tilt cylinder lines help wrapping material to roll off hoses.
- 10 premium LED lights illuminate the work area.

Ease of Maintenance

- Cooling system designed for high debris environments, with automatic reversing fan and swing-out access for cleanout with an air wand.
- Heavy duty sealed bottom guard is hinged for easy cleaning.
- Optional center-opening powered and sealed bottom guard makes cleanout even easier.
- Quick access cab floor option offers toolless access to the floor plate opening.
- Ducted alternator for longer life.
- Engine precleaner with screen delivers cleaner air to the power train.

Equipped for the Job

- Landfill blades are equipped with a trash rack to increase productive capacity when machine works in lighter material like waste.
- Wear plate helps extend blade life.
- Heavy Duty Extended Life (HDXL) undercarriage includes guarded, sealed idlers to help prevent debris such as wire, string or plastic bags from wrapping into seals.
- Press-fit bushings and Positive Pin Retention (PPR) are particularly well suited for impact applications.
- Trapezoidal center-hole track helps eject debris.

D8 Waste Handler Specifications

Engine		
Engine Model	Cat® C15	
Emissions	U.S. EPA Tier 4 Final/	
	EU Stage V	7/
	Korea Tier	5
Net Power (1900 rpm)		
ISO 9249/SAE J1349	264 kW	354 hp
ISO 9249 (DIN)	359 mhp	
Maximum Power (1600 rpm)		
Engine Power: ISO 14396	294 kW	394 hp
Engine Power: ISO 14396 (DIN)	400 mhp	
Gross Power: SAE J1995:2014	294 kW	394 hp
Bore	137 mm	5.4 in
Stroke	172 mm	6.75 in
Displacement	15.2 L	928 in ³

• Net power advertised is the power available at the flywheel when the engine is equipped with fan, air cleaner, muffler, and alternator.

- Net power is tested per ISO 9249:2007 and SAE J1349:2011.
- Engine power is tested per ISO 14396:2002.
- No derating required up to 3566 m (11,700 ft) altitude, beyond 3566 m (11,700 ft) automatic derating occurs.
- Cat diesel engines are required to use ULSD (ultra-low sulfur diesel fuel with 15 ppm of sulfur or less) or ULSD blended with the following lower-carbon intensity fuels up to:
 - ✓ 20% biodiesel FAME (fatty acid methyl ester)*
 - ✓ 100% renewable diesel, HVO (hydrotreated vegetable oil) and GTL (gas-to-liquid) fuels

Refer to guidelines for successful application. Please consult your Cat dealer or "Caterpillar Machine Fluids Recommendations" (SEBU6250) for details.

*Engines with no aftertreatment devices can use higher blends, up to 100% biodiesel.

Service Refill Capacities

Fuel Tank	627 L	165 gal
Diesel Exhaust Fluid Tank	24 L	6.3 gal
Cooling System	86 L	22.7 gal
Engine Crankcase*	38 L	10.0 gal
Power Train	155 L	41.0 gal
Final Drives (each)	12.5 L	3.3 gal
Roller Frames (each)	65 L	17.2 gal
Pivot Shaft Compartment	40 L	10.6 gal
Hydraulic Tank	75 L	19.8 gal

* With oil filter.

Air Conditioning System

The air conditioning system on this machine contains the fluorinated greenhouse gas refrigerant R134a (Global Warming Potential = 1430). The system contains 2.5 kg of refrigerant which has a CO_2 equivalent of 3.575 metric tonnes.

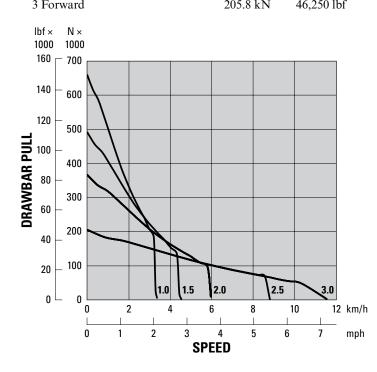
Hydraulic Controls

Pump Type	Piston-type, Displacemen	
Pump Output (Steering)	284 L/min	75 gal/min
Pump Output (Implement)	244 L/min	64 gal/min
Tilt Cylinder Rod End Flow	132 L/min	35 gal/min
Tilt Cylinder Head End Flow	170 L/min	45 gal/min
Bulldozer Relief Valve Setting	24 000 kPa	3,480 psi
Tilt Cylinder Relief Valve Setting	24 000 kPa	3,480 psi
Ripper (Lift) Relief Valve Setting	24 000 kPa	3,480 psi
Ripper (Pitch) Relief Valve Setting	24 000 kPa	3,480 psi
Steering	43 000 kPa	6,240 psi

• Steering Pump output measured at 2,364 rpm (pump speed) and 30 000 kPa (4,351 psi).

- Implement Pump output measured at 1,900 rpm and 6895 kPa (1,000 psi).
- Electro-hydraulic pilot valve assists operations of ripper and dozer controls. A standard hydraulic system includes four valves.
- Complete system consists of pump, tank, filter, oil cooler, valves, lines, and control levers.

Transmission		
1 Forward	3.5 km/h	2.2 mph
1.5 Forward	4.8 km/h	3.0 mph
2 Forward	6.6 km/h	4.1 mph
3 Forward	11.3 km/h	7.0 mph
1.5 Reverse	4.8 km/h	3.0 mph
2.0 Reverse	6.4 km/h	4.0 mph
2.5 Reverse	8.7 km/h	5.4 mph
3.0 Reverse	11.8 km/h	7.3 mph
Drawbar Pull		
1 Forward	659.2 kN	148,200 lbf
1.5 Forward	490.8 kN	110,350 lbf
2 Forward	366.1 kN	82,300 lbf
3 Forward	205.8 kN	46 250 lbf



Standards

Sound Level Information

• Hearing protection may be needed when the machine is operated with an open operator station, in a noisy environment, with a cab that is not properly maintained, or when the doors and windows are open for extended periods of time.

Sound Level			Test Method
Operator Sound Pressure Level	D8	76 dB(A)*	"ISO 6396:2008" ⁽¹⁾
Exterior Sound	D0	114 dB(A)	"ISO 6395:2008" ⁽²⁾
Pressure Level D8		113 dB(A)*	"ISO 6395:1988" ⁽²⁾

* Including machines required to meet applicable regional regulations of Ukraine, United Kingdom, and Countries that Adopt the "EU Directives"; or machines equipped with the sound-suppression package.

⁽¹⁾ The measurement was conducted at 70% of the maximum engine cooling fan speed. The sound level may vary at different engine cooling fan speeds. The measurement was conducted with the cab doors and the cab windows closed. The cab was properly installed and maintained.

⁽²⁾ The measurement was conducted at 70% of the maximum engine cooling fan speed. The sound level may vary at different engine cooling fan speeds.

The sound levels listed above include both measurement uncertainty and uncertainty due to production variation.

ROPS/FOPS

- Rollover Protective Structure (ROPS) meets the following criteria: ISO 3471:2008.
- Falling Object Protective Structure (FOPS) meets the following criteria: ISO 3449:2005 Level II.


Brakes


• Crawler Machine Brake Requirements meets the following criteria: ISO 10265:2008.

D8 Waste Handler Specifications

D8 Waste Handler

	Operating Weight	40 010 kg	88,206 lb
	Shipping Weight	34 227 kg	75,457 lb
	Ground Pressure (ISO 16754)	90.8 kPa	13.2 psi
	Shoe Type	Extreme Servic	e Trapezoidal
	Width of Shoe	610 mm	24 in
	Shoes/Side	44	1
	Track Rollers per Side	8	
	Ground Contact Area (ISO 16754)	4.32 m ²	6,697 in ²
1	Track Gauge	2083 mm	82 in
2	Width of Tractor (without trunnions)	2693 mm	106 in
3	Machine Height from Tip of Grouser to top of Exhaust Stack	3475.5 mm	136.8 in
	Top of Cab*	3498.5 mm	137.7 in
	Top of Guardrail	3608.5 mm	142 in
	Length of Track on Ground	3210 mm	126.4 in
5	Length of Basic Tractor	4647 mm	183.0 in
	With the following attachments add	4647 mm	183.0 in
	Striker bar box (without counterweights) (Add additional 114 mm (4.5 in) per counterweight)	410 mm	16.1 in
	Single Shank Ripper (with tip at ground line)	1519 mm	59.8 in
	Multi-Shank Ripper (with tip at ground line)	1613 mm	63.5 in
	Drawbar	406 mm	16.0 in
	SU Blade	1904 mm	75.0 in
	U Blade	2241 mm	88.2 in
	Pitch	216 mm	8.5 in
6	Grouser Height	84 mm	3.3 in
7	Ground Clearance	622 mm	24.4 in





• Operating Weight – Standard: Includes hydraulic controls, tilt cylinder, coolant, lubricants, 100% fuel, ROPS, FOPS cab, Waste Package, Waste SU-Blade, striker box, 610 mm (24 in) ES shoes and operator.

• Shipping Weight – Standard: Includes hydraulic controls, coolant, lubricants, 20% fuel, ROPS, FOPS cab, Waste Package, striker box, 610 mm (24 in) ES shoes.


*When Cat Grade with 3D antennas are installed, overall machine height increases by approximately 50 mm (2 in).


Please see Landfill Blade information on page 16.

D8 Waste Handler Specifications

D8 LGP Waste Handler

Operating Weight	42 489 kg	93,672 lb
Shipping Weight	36 728 kg	80,971 lb
Ground Pressure (ISO 16754)	61.0 kPa	8.8 psi
Shoe Type	Extreme Servic	e Trapezoidal
Width of Shoe	965 mm	38 in
Shoes/Side	44	1
Track Rollers per Side	8	
Ground Contact Area (ISO 16754)	6.84 m ²	10,594 in ²
1 Track Gauge	2337 mm	92.0 in
2 Width of Tractor (without trunnions)	3302 mm	130.0 in
3 Machine Height from Tip of Grouser to top of Exhaust Stack	3475.5 mm	136.8 in
Top of Cab*	3498.5 mm	137.7 in
Top of Guardrail	3608.5 mm	142.1 in
4 Length of Track on Ground	3210 mm	126.4 in
5 Length of Basic Tractor	4647 mm	183.0 in
Striker bar box(without counterweights) (Add additional 114 mm (4.5 in) per counterweight)	410 mm	16.1 in
Drawbar	406 mm	16.0 in
SU Blade	1904 mm	75.0 in
Pitch	216 mm	8.5 in
6 Grouser Height	84 mm	3.3 in
7 Ground Clearance	622 mm	24.4 in





Standard configuration shown.

7 Ground Clearance

• Operating Weight – LGP: Includes hydraulic controls, tilt cylinder, striker box, coolant, lubricants, 100% fuel, ROPS, FOPS cab, Waste Package, Waste SU-Blade, 965 mm (38 in) ES shoes, striker box, and operator.

• Shipping Weight – LGP: Includes hydraulic controls, coolant, lubricants, 20% fuel, ROPS, FOPS cab, Waste Package, striker box and 965 mm (38 in) ES shoes.

*When Cat Grade with 3D antennas are installed, overall machine height increases by approximately 50 mm (2 in).

Please see Landfill Blade information on page 16.

Landfill Blades

SU Landfill with Wear Plat		th Wear Plate	Universal Landfill		LGP SU Landfill	
Capacity	21.2 m ³	27.8 yd ³	23.4 m ³	30.6 yd ³	22.2 m ³	29.0 yd ³
Width*	3900 mm	12.8 ft	4123 mm	13.5 ft	4402 mm	14.4 ft
Width over End Bits	4042 mm	13.3 ft	4265 mm	14.0 ft	4543 mm	14.9 ft
Height	2553 mm	8.4 ft	2544 mm	8.3 ft	2454 mm	8.0 ft
Digging Depth	573 mm	22.56 in	573 mm	22.56 in	575 mm	22.64 in
Ground Clearance	1255 mm	49.41 in	1230 mm	48.43 in	1228 mm	48.35 in
Maximum Tilt	895 mm	35.24 in	968 mm	38.11 in	859 mm	33.82 in
Weight* without hydraulic controls	5251 kg	11,576 lb	5840 kg	12,876 lb	5062 kg	11,159 lb


Track Shoes


	610 mm (24 in)	660 mm (26 in)	711 mm (28 in)	965 mm (38 in)
Positive Pin Retention (PPR)Track				
Moderate Service Trapezoidal			\checkmark	
Extreme Service Trapezoidal	*	*	*	*
Super Extreme Service Trapezoidal		\checkmark		
Heavy Duty Extended Life				
Extreme Service Trapezoidal	\checkmark	\checkmark		\checkmark
✓ – Available for Waste Handlers				

* - Recommended for Waste Handlers

D8 Waste Handler Features

- 1) Heavy duty hinged radiator grill doors protect radiator and fan from penetration by material coming straight in or from under the blade.
- **2)** Cooling system designed for high debris environments, with automatic reversing fan and swing-out access for cleanout with an air wand.
- **3)** Laminated thermal shields on engine and aftertreatment provide added thermal protection in high debris applications.
- 4) Fuel tank guard helps shield major machine components. Internal sealing keeps the trash away from the inner compartments.
- **5)** Rear striker bar helps protect against trash climbing up the tracks.
- **6)** Heavy duty sealed bottom guard is hinged for easy cleaning. Optional center-opening powered bottom guard makes cleanout even easier.
- **7)** Rotating bushings on tilt cylinder lines help wrapping material to roll off hoses.





- **8)** Optional Cab with enhanced dual pane glass, powered air precleaner and high efficiency filter offer higher cab pressurization for a cleaner cab and better operator comfort.
- **9)** Quick access cab floor option offers tool-less access to the floor plate opening.
- **10)** Engine precleaner with screen delivers cleaner air to the power train.
- **11)** 10 premium LED lights illuminate the work area.
- 12) Ducted alternator for longer life.
- **13)** Landfill blades are equipped with a trash rack to increase productive capacity when machine works in lighter material like waste. Wear plate helps extend blade life.
- 14) Pivot shaft seal guards help prevent debris from entering and damaging seals.
- **15)** Final drive guarding helps prevent wire wrap and helps keep dirt and debris away from the Duo-Cone[™] seals.
- 16) Waste Handler Undercarriage:
 - Heavy Duty Extended Life (HDXL) undercarriage includes Kevlar[®] guarded, sealed idlers to help prevent debris such as wire, string or plastic bags from wrapping into seals.
 - Press-fit bushings and Positive Pin Retention (PPR2) are particularly well suited for impact applications such as forestry, waste, rock, or V-ditching.

D8 Waste Handler Specifications

Ripper

	Single-Shank, Adjustable Parallelogram		Multi-Shank, Adjustable Parallelogram	
Number of Pockets	1		3	
Overall Beam Width	-		2464 mm	97 in
Maximum Clearance Raised (under tip, pinned in bottom hole)	636 mm	25 in	593 mm	23.4 in
Maximum Penetration (standard tip)	1130 mm	44.4 in	780 mm	30.7 in
Maximum Penetration Force (shank vertical)	127.3 kN	28,620 lb	124.2 kN	27,920 lb
Pry out Force	222.7 kN	50,070 lb	-	
Pry out Force (Multi-Shank Ripper with one tooth)	=		222.9 kN	51,230 lb
Weight* (without hydraulic controls)	4057 kg	8,944 lb	_	
Weight				
With One Shank	-	_	3949 kg	8,706 lb
Each Additional Shank	-	_	343 kg	756 lb
Total Operating Weight* (with SU-Waste Blade and Ripper)	41 346 kg	91,152 lb	41 238 kg	90,914 lb
* Total Operating Weight: Includes hydroulie controls blade tilt av	linder ecolont lui	brigants 100% fuel	PODS EODS och	Westa Dealeaga

* Total Operating Weight: Includes hydraulic controls, blade tilt cylinder, coolant, lubricants, 100% fuel. ROPS, FOPS cab, Waste Package, SU-Waste blade, ripper, 610 mm (24 in) ES Trapezoidal shoes, and operator.

Winches				
Winch Model		PA140VS	W1	2E
Weight*	2136 kg	4,709 lb	2880 kg	6,350 lb
Oil Capacity	15 L	4 gal	121 L	32 gal
Increased Tractor Length	781 mm	30.7 in	669 mm	26.4 in
Winch Length	1614 mm	63.5 in	1485 mm	58.5 in
Winch Case Width	1226 mm	48.3 in	1216 mm	48.0 in
Drum Width	332 mm	13.1 in	281 mm	12.0 in
Flange Diameter	610 mm	24.0 in	635 mm	25.0 in
Recommended Cable Size	29 mm	1.13 in	29 mm	1.13 in
Optimal Cable Size	32 mm	1.25 in	32 mm	1.25 in
Drum Capacity				
Recommended Cable Length	84 m	276 ft	69 m	227 ft
Optional Cable	62 m	204 ft	55 m	181

• PA140VS - Variable speed, hydraulically driven, dual braking system, three roller fairlead.

• W12E – Fixed speed, PTO driven.

*When Cat Grade with 3D antennas are installed, overall machine height increases by approximately 50 mm (2 in).

Standard and Optional Equipment

Standard and optional equipment may vary. Consult your Cat dealer for details.

	Standard	Optional		Standard	Optional
POWER TRAIN			CAT TECHNOLOGY		
Cat C15 engine – meets U.S.	✓		Attachment Ready Option (ARO)		✓
EPA Tier 4 Final/Korea Tier 5			AutoCarry/AutoRip, single tilt or dual tilt		~
emission standards			Cat Grade with 3D		✓
Cat C15 engine – meets EU Stage V emission standards		v	Cat Grade with Slope Assist		\checkmark
24V electric start	✓		Cat Slope Indicate	\checkmark	
4-speed fully automatic transmission	✓		Command for Dozing Ready		\checkmark
Air filter with electronic service indicator	√		Grade Control Ready	\checkmark	
Air-to-air Aftercooler (ATAAC)	✓		Compatibility with radios and base	\checkmark	
Auto reversing fan	✓		stations from Trimble, Topcon, and Leica		
Automatic ether starting aid	✓		Capability to install 3D grade systems from Trimble, Topcon, and Leica	\checkmark	
Cat exclusive power train oil filter with	✓		Product Link TM – Cellular or Dual Mode		✓
extended service intervals			OPERATOR ENVIRONMENT		
Electric fuel priming pump	✓		Access/egress lighting with shutdown timer	✓	
Electronic parking brake	✓		Adjustable armrests	✓	
Electronic transmission control module	√		AM/FM, Bluetooth [®] Radio	✓	
Electronically-controlled powershift transmission	\checkmark		Cab glass – enhanced 40 psi		✓
Engine precleaner with screen	+		Cab glass – enhanced dual pane		*
Extended life coolant	✓		Deactivation switch for hydraulic controls	✓	
Extreme service brakes		✓	Decelerator pedal	✓	
Four planet, double-reduction planetary	✓		Electronic governor switch	✓	
final drives			Heater and ventilation	\checkmark	
High debris cooling package –	✓		Interior LED courtesy lights	\checkmark	
6 fins per inch			Provision for wire passage in/out of cab	√	
High performance single plane cooling	\checkmark		Quick opening floor plates	+	
system High speed oil change system		✓	Rearview mirror	\checkmark	
Precleaner, strata-tube dust ejector	✓	•	Retractable seat belt	\checkmark	
Prescreener	 ✓		ROPS mounted air conditioner	✓	
	✓ ✓		ROPS/FOPS sound suppressed cab	✓	
Sound attenuated exhaust system	-		Seat – air suspension cloth	\checkmark	
Thermal wrapped engine	+		Seat – heated and ventilated		✓
Torque divider with lock-up clutch	✓		Seat – heated cloth		~
Turbocharger	✓		Touchscreen operator interface	✓	
Water separator	\checkmark		Visibility arrangement – mirrors		✓
+ Included in Waste Handler Package			Visibility arrangement – single camera		~

* Recommended

Window shades

Wipers, intermittent

+ Included in Waste Handler Package

✓

√

Standard and Optional Equipment (continued)

Standard and optional equipment may vary. Consult your Cat dealer for details.

	Standard	Optional
UNDERCARRIAGE		
Standard or LGP undercarriage	✓	
8-roller tubular track roller frame	✓	
Hydraulic track adjusters	✓	
Replaceable sprocket rim segments	√	
Rollers and idlers – lifetime lubricated	✓	
Suspension-type undercarriage	√	
Track guide	✓	
Two-piece master links	✓	
Positive Pin Retention (PPR)	+	
undercarriage, suspended, guarded –		
44 section track, sealed and lubricated,		
single grouser shoes		
610 mm (24 in) PPR extreme service,	*	
trapezoidal hole shoes		
Heavy Duty, Extended Life (HDXL)	+	
undercarriage, suspended guarded –		
44 section track, sealed and lubricated,		
single grouser shoes		
Carrier rollers, none	+	
Final drives, standard or LGP, guarded	+	

** For optional track shoe offerings, please refer to chart on page 16.

* Recommended

+ Included in Waste Handler Package

	Standard	Optional
HYDRAULICS		
Cat exclusive hydraulic oil filter with	\checkmark	
extended service intervals		
Dozer tilt hydraulics – dual tilt		✓
Dozer tilt hydraulics – single tilt	\checkmark	
Electronically enabled quick drop valve	✓	
Electronically controlled, load-sensing dozer lift and tilt hydraulics	\checkmark	
Electronically controlled, load-sensing	✓	
rear hydraulics, ripper or winch ready		
Independent steering and work tool pumps	✓	
Ripper hydraulics		✓
Winch hydraulics		\checkmark
ELECTRICAL		
24V to 12V converter	\checkmark	
Back-up alarm	✓	
Diagnostic connector	\checkmark	
Forward warning horn	\checkmark	
Ground level service center with hour meter	✓	
Lights – premium 10-light package	+	
Warning strobe light		*
Warning strobe light mount		*
BULLDOZERS		
8SU/U, guarded – single or dual tilt	+	
8 LGP – single tilt guarded	+	
BLADES		
Semi-Universal (SU) Landfill	✓	
Universal Landfill	✓	
SU		✓
Universal		✓
Angle Blade		✓
Rock Guard		✓
Wear Plate		✓
Push Plate		✓
FirstCut cutting edges (SU blades)		✓
* Recommended		

* Recommended

+ Included in Waste Handler Package

(continued on next page)

Standard and Optional Equipment (continued)

Standard and optional equipment may vary. Consult your Cat dealer for details.

	Standard	Optional
PUSH ARMS		
Standard	\checkmark	
Extreme		\checkmark
BOTTOM GUARDS		
Hinged	\checkmark	
Powered		\checkmark
Heavy duty, sealed	+	
REAR ATTACHMENTS		
Single-shank ripper		\checkmark
Single-shank ripper with pin puller		\checkmark
Single-shank ripper with striker bar		\checkmark
Single-shank ripper with pin puller and		*
striker bar		
Multi-shank ripper		\checkmark
Multi-shank ripper with striker bar		*
Rear counterweight		\checkmark
Rigid drawbar		\checkmark
Rear striker bar		*
Variable speed winch		\checkmark
PTO winch		\checkmark
STARTERS, BATTERIES, AND ALTERNATORS		
Batteries – Heavy Duty	\checkmark	
Batteries – Arctic		\checkmark
Alternators – 150 Amp	\checkmark	
Alternators – 150 Amp, ducted	+	
Starting aids – engine heaters		\checkmark
Engine coolant heater (120V)		\checkmark

	Standard	Optional
FLUIDS, LUBRICANTS, COOLANTS		
Engine coolant, standard –37° C (–35° F)	\checkmark	
Engine coolant, arctic –51° C (–60° F)		√
OTHER STANDARD EQUIPMENT		
Electronically controlled power differential steering	\checkmark	
Engine compartment service light	\checkmark	
Front pull device	\checkmark	
HVAC box – corrosive resistant	\checkmark	
Hydraulic oil cooler	\checkmark	
Lift cylinder mounting	\checkmark	
Pinned equalizer bar	\checkmark	
S·O·S SM sampling ports	\checkmark	
Vandalism protection for fluid	\checkmark	
compartments GUARDS		
Fan debris guard		
		•
Fast fuel guard	1	v
Fuel tank guard	+	
Grill debris guard		√
Rear screen		√
Striker bars, front, suspended		\checkmark
Sweeps group		✓
OTHER ATTACHMENTS		
Black painted blade		\checkmark
Push arm grab handles		✓

* Recommended

+ Included in Waste Handler Package

For more complete information on Cat products, dealer services, and industry solutions, visit us on the web at **www.cat.com**

© 2022 Caterpillar All rights reserved

Materials and specifications are subject to change without notice. Featured machines in photos may include additional equipment. See your Cat dealer for available options.

CAT, CATERPILLAR, LET'S DO THE WORK, their respective logos, "Caterpillar Corporate Yellow," the "Power Edge" and Cat "Modern Hex" trade dress as well as corporate and product identity used herein, are trademarks of Caterpillar and may not be used without permission.

AEXQ3344-01 (09-2022) Build Number: 21B (Aus-NZ, Chile, Eur, N Am, S. Korea, Turkey)

